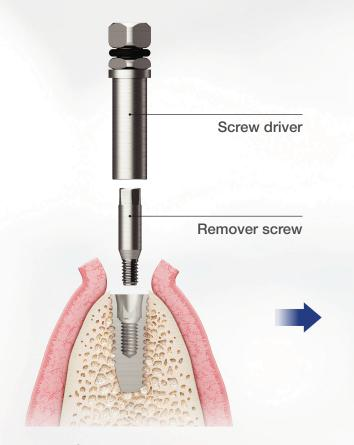
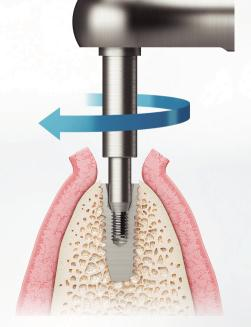
Easy Implant Removal

EFR KIT

Bone loss-less fixture removal
Quick & Simple removal by two(2) Stage
Above 80% removal success



1. Seclect remover screw (Refer to the remover screw selecting guide)



2. Clockwise tightening by torque wrench through the screw driver (mini 80Ncm, regular 100Ncm)

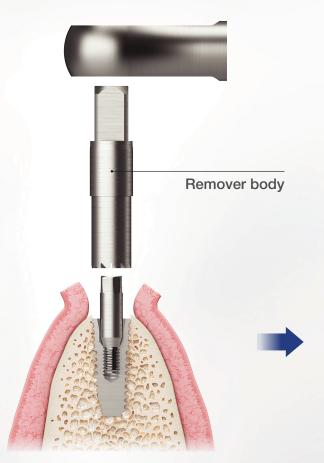


HIOSSEN®

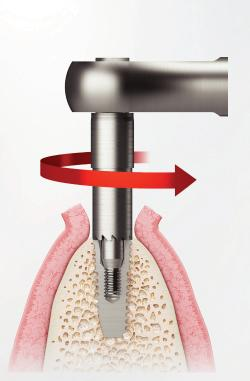
3. Complete the removal screw installation into the fixture

Remover Screw Selection Guide





4. Removal body selction



5. Anti-clockwise screwing by torque wrench through the removal body (Maxium 400Ncm engagement possible)



6. Bone loss-less fixture removal by strong adhesion property between fixture & removal body